

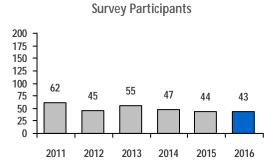
TELL AISD Teaching and Learning Conditions Survey: Results for 2011 through 2016

Kocurek Elementary School

The Teaching, Empowering, Leading and Learning (TELL) AISD Survey gathers information about school conditions from the educators working in schools. TELL obtains perceptions on a variety of issues related to student achievement and staff retention. In 2016, 5,309 AISD teachers (91%) and 3,092 other campus employees completed the survey.

Survey Results

For each item in this report, the number displayed represents the percentage of respondents who agreed or

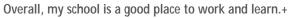


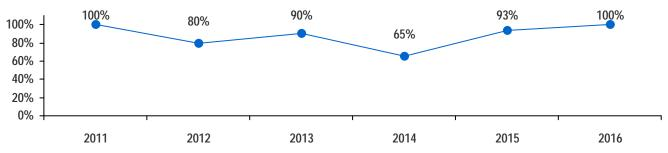
All

Kocurek

General School Climate

			Ко	curek		
	2011	2012	2013	2014	2015	
All campus staff are friendly to each other.+	88%	78%	59%	54%	86%	
All campus staff exhibit pride in their affiliation with the school.+	96 %	87%	85%	71%	91%	
All campus staff are willing to go out of their way to help.+	87%	76%	72%	59%	84%	
All campus staff accomplish their jobs with enthusiasm.+	81%	74%	71%	52%	79 %	
All campus staff are committed to their jobs.+	89 %	76%	75%	75%	84%	
The goals of my school are made clear.	94%	82%	76%	66%	100%	





ALL EL 2016

2011	2012	2013
91%		78%
88%		50%
93%		53%
98		89%
		100%
		87%
		89%
		80%
		69%
		62%
		76%

The school leadership makes a sustained effort to address teacher concerns about:

		2012	2013
The use of time in my school	_	48%	39%
Facilities and resources		93%	89%
Community support and involvement		75%	83%
Managing student conduct		45%	57%
Teacher leadership		79%	79%
School leadership		82%	79%
Professional development		86%	82%
Instructional practices and support		79%	87%
New teacher support		81%	91%
Achievement press	*	86%	73%

Kocurek

Achievement Press							ALL
	Kocurek						EL
	2011	2012	2013	2014	2015	2016	2016
The school sets high standards for academic performance.	98%	9 5%	100%	98%	97%	97%	96%
Teachers in this school believe that their students have the ability to achieve academically.	98%	98%	98%	93%	97%	97%	96%
Parents exert pressure to maintain high standards.	40%	50%	32%	35%	67%	76%	70%
Academic achievement is recognized and acknowledged by the school.	88%	86%	72%	49%	84%	100%	94%
Parents press for school improvement.	28%	41%	32%	39%	73%	83%	75%
Students in this school can achieve the goals that have been set for them.	98%	93%	90%	87%	100%	89%	96%
Students respect others who get good grades.	82%	73%	80%	71%	94%	91%	93%
Students seek extra work so they can get get good grades.	43%	34%	28%	24%	69 %	67%	62%
Students try hard to improve on previous work.	72%	65%	65%	62%	73%	86%	83%
The learning environment is orderly and serious.+	84%	84%	86%	83%	90%	96%	92%

+Includes responses from teaching and non-teaching staff.

Discuss assessment data for individual students.

Set learning goals for groups of students.

Group students across classes based on learning needs.

Provide support for new teachers.

Provide support for struggling teachers.

Share instructional strategies.

Managing Student Conduct

		Kocurek	ALL
2011	2012	2013	2016
	77%	82%	
	64%	69%	
	89%	86%	
	51%	61%	
	58%	59%	
	86%	94%	
	93%	83%	
	92%	78%	

Instructional Practice and Support

		Kocurek		
	2011	2012	2013	2014
Teachers in this school use assessment data to inform their instruction.	97%	100%	97%	95%
Teachers work in professional learning communities to develop and align instructional practices.	93%	94%	84%	93%
Provided supports (i.e., instructional coaching, professional learning communities, etc.) translate to improvements in instructional practices by teachers.	88%	80%	85%	78%
Teachers are encouraged to try new things to improve instruction.	90%	91%	82%	67%
Teachers at my school are assigned classes that maximize their likelihood of success with students.	67%	63%	52%	47%
Teachers have autonomy to make decisions about instructional delivery (i.e., pacing, materials and pedagogy).	55%	52%	45%	31%

Community Support and Engagement

Community Support and Engagement				ALL
			Kocurek	EL
	2011	2012	2013	2016
Parents/guardians are influential decision makers in this school.			62%	
This school works directly with parents/guardians to improve the educational climate in students' homes.	64%		68%	
This school maintains clear, two-way communication with the community.	88%		87%	
This school does a good job of encouraging parent/guardian involvement.	78%		79%	
Teachers provide parents/guardians with useful information about student learning.	93%		90%	
			79%	
Parents/guardians support teachers, contributing to their success with students.	71%		68%	
Community members support teachers, contributing to their success with students.	79%		71%	
The community we serve is supportive of this school.	78%		84%	

ALL EL 2016

Professional Learning Communities

Professional Learning communities		ALL
	Kocurek	EL
I participate with a group of my campus colleagues to:	2016	2016
Analyze student performance data.	97%	94%
Discuss ways to meet objectives for specific students.	94%	9 5%
Plan lessons and units together.	94%	90%
Develop common student assessments.	97%	87%
Support students' social and emotional competence.	97%	94%

Professional Development

Professional Development							1
			K a				ALL
	2011	2012	2013	ocurek 2014	2015	2016	EL 2016
Sufficient resources are available for professional development.	80%	83%	78%	64%	89%	94%	91%
An appropriate amount of time is provided for professional development.	93%	79%	77%	67%	94%	94%	88%
Professional development offerings are data driven.	97%	94%	97%	92 %	91%	94%	91%
Professional learning opportunities are aligned with the school's improvement plan.	97%	96%	88%	91%	100%	91%	94%
Professional development is differentiated to meet the needs of individual teachers.	64%	69%	54%	50%	83%	94%	79%
Professional development deepens teachers' content knowledge.	93%	79%	78%	68%	94%	94%	89%
Teachers are encouraged to reflect on their own practice.	92%	97%	90%	78%	97%	100%	95%
Follow up is provided from professional development in this school.	88%	80%	78%	5 9 %	80%	92%	85%
Professional development provides ongoing opportunities for teachers to work with colleagues to refine teaching practices.	9 5%	79%	69 %	73%	97%	94%	89%
Professional development is evaluated and results are communicated to teachers.	74%	68%	55%	35%	83%	91%	78%
Professional development enhances teachers' abilities to implement instructional strategies that meet diverse student learning needs.	90%	85%	89%	76%	97%	97%	92%
Professional development enhances teachers' abilities to improve student learning.	98%	91%	89%	82%	100%	94%	93%

TELL AISD 2016, 7