

## 2013-2014 AISD Student Climate Survey **Kealing Middle School**




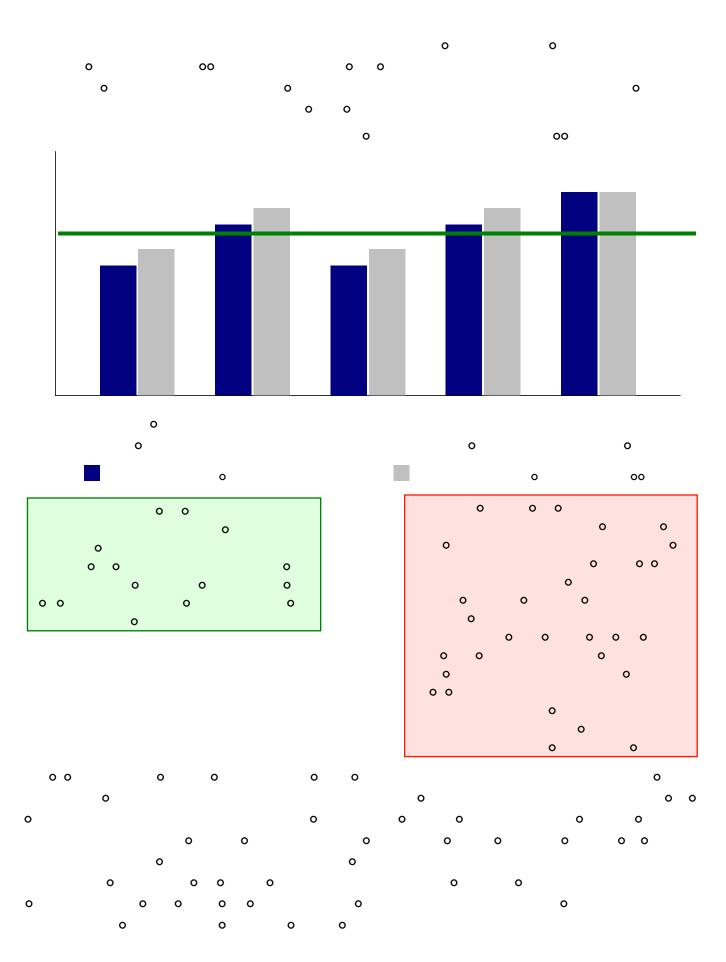


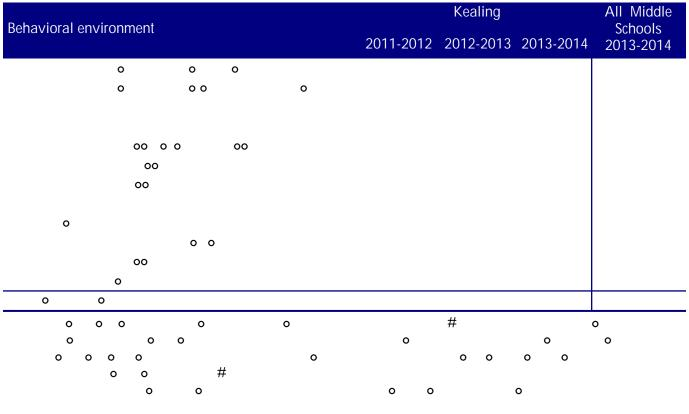


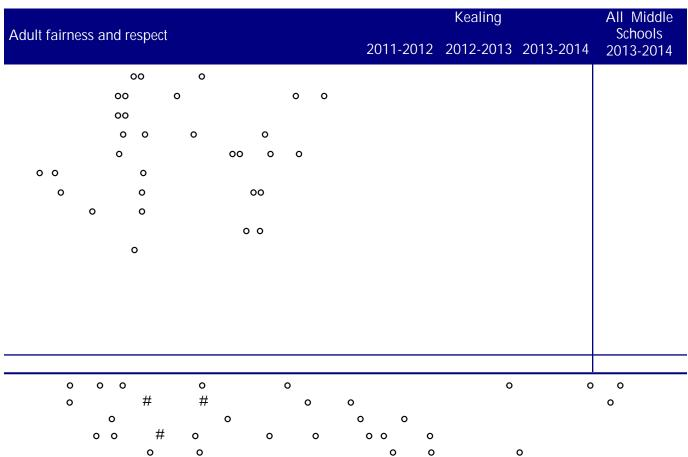


Table 3. Distribution of Responses by Ethnicity/race for Kealing Relative to Kealing's School Population, 2013-2014

o #








Student engagement			Kealing	All Middle Schools
			2011-2012 2012-2013 2013-2014	2013-2014
0 0 0 00			â	
0 0 00 0				
0 0		0 0		
00 0	0		â	
			â	
o	0 0	0		
00			â	
0 0	0 0	00 0		
			â	
0 0 0	0	0	0 0	0

Academic self-confidence		Keal	Kealing		
Adductific 3cff-coffinac			2011-2012 2012-2	2013 2013-2014	Schools 2013-2014
0	00 0			â	
	0		â	â	
0 0	0			â	
	00 0			â	
0	0				
0				â	
0 0 0	0	0	_	0 0	0

Teacher expectations			Kealing			All Middle Schools		
readilor expediations					2011-2012	2012-2013	2013-2014	2013-2014
							â	
	0		00				â	
	0		0					
								á
	0	0 0					á	á
-		0				á		
0								
	0			0	0	•	0 0 0	
0 0	44	0		0 0			0 0	
#	#		0	0			0	
0	0			0 0				
0 0		0	0	(	0			
	0	0			0	0	0	



Appendix A. Reworded items on the 2013-2014 Student Climate Survey and How They Differ From Their 2012-2013 Version.

	2242 2242 11			
2012-2013 Items		2013-2014 Reworded Items		
	00	00		
0		0		
	0 0	0 0		
	0 0 0	0 0 0		
0 0	00 0 0	00 0 0		